THE CONTACT

The official publication of the Windsor Camera Club



Cover Image :Doug Myers Southampton Early Morning

December 2023

Inside This Issue

- 1 Cover image: Doug Myers
- 2 Inside This Issue & Meeting Schedule
- 3 Editorial / Assignments
- 4 Program Night What's New Ted Kloske
- 5 WCC Photographing Willistead Manor
- 6 GDCCC Digital Results November 2023
- 7 28 November Competition Results
- 29 WCC at Henry's
- 30 WCC Mentors
- 31 Preparing Images for Competition
- 32 WCC Executive and Directors

Meeting Schedule

December 5 th , 2023	Program Night – What's New – Ted Kloske
December 6 th , 2023	Executive Meeting (Zoom)
December 19 th , 2023	Competition Night

Meetings will be held at Gethsamane Lutheran Church 1921 Cabana Rd W. Windsor at 7:30pm

Winter – An amazing season for Photography

Winter photos can be hauntingly beautiful. Snowy landscapes, frozen water, bare tree branches...There are countless winter scenes worth photographing.

Besides having the right clothes and gear, you'll need to learn how to best shoot winter scenery. In particular, snow can be a real challenge. It's one of the most stunning and most frustrating winter subjects. Even with freezing cold weather, winter can be a lot of fun for photographers.

Embrace the bleakness

Winter scenery can sometimes look gloomy with bare trees and colorless landscapes. Though this bleakness can be depressing in real life, it can actually look striking in a photo. The barrenness offers fewer distractions, so you can focus on subjects that otherwise might not stand out. You can get wonderful photos of abandoned buildings and other moody subjects that fit the season perfectly.

Look for liveliness and humor

Fun and laughter don't stop just because it's dreary outside. In fact, humor and liveliness can be even more heart-warming in winter, since it's contrasted against the bleakness. If nothing else, looking for humorous scenes to photograph might help with shaking off any winter blues.

Pay attention to bright colors

One challenge of winter photos is creating an eye-catching image when a scene is dull and gray. There are several ways to deal with this problem, but the simplest solution is to find color. A colorful subject or background will instantly make your winter photo more striking, as the color will stand out against the dullness.

Go out during sunset/sunrise

Winter is arguably the best season to shoot a sunset or sunrise thanks to the low humidity. High humidity can be a problem because it blocks the sun's light, leading to less vibrant sunrises and sunsets. The dryness of winter eliminates this problem, giving you incredibly colorful skies on partly-cloudy days. Besides, you won't have to get up as early or stay up as late to capture it!

Photograph snowflakes up close and far away

Snowflakes can be dazzling in a macro photo. Though getting macro snowflake images can be tricky, the results are worth the effort.

Get a beautiful photo of a path or road

Roads and paths are an easy way to draw viewers into your photo. They create a clear line that attracts attention and guides the viewers through the image. This technique can be especially effective in a snowy landscape, since the road or path will immediately stand out against the snow. If the road leads to an interesting subject, like an isolated building, the image will be even more powerful.

"When words become unclear, I shall focus with photographs. When images become inadequate, I shall be content with silence" Ansell Adams


Assignments for 2023

December

Windsor Camera Club Tuesday, Dec. 5th 2023 Program



Photography is changing fast. Ted is going to show us how camera bodies, sensors and lenses are getting better every day. The best part is, he will bring the gear so that you can handle it and check it out for yourself. You will know exactly what to ask Santa for.





Gethsemane Lutheran Church 1921 Cabana Rd. West.

Guests Welcome



Windsor Camera Club



Photographing Willistead Manor



Color General - Beginner

1st, Laura Strilchuck, "Sultry Sorina" (score of 26) HM, Caroline Tachionni, "Uptown Lady" (score of 21) HM, Lillian Dajas, "Bordeaux Backstreet" (score of 21) Color General – Advance 1st, Brent Groh, "Sand Storm Riders" (score of 25) 3rd, Alan Defoe, "Teton Morning Reflection" (score of 23) 3rd, Brian Masters, "Captivating Capture" (score of 21) eative – Beginne 1st, Lilliam Dajas, "Quantum Leap" (score of 25) Creative - Advanc 3rd, Maria Guadalupe Amaya, "Gold Dust" (score of 22) 2nd, Brian Masters, "Motown Machinery" (score of 25) **Monochrome - Beginner** 1st, Rick Kochaniec, "Is That Your Hair" (score of 24) 3rd, Maria Guadalupe Amaya, "Elegance" (score of 22) 3rd, Theresa Tessier, "Fire Hole River" (score of 22) Monochrome – Advance 1st, Doug Myers, "The Lady in the Hat" (score of 26) Nature – Beginner 3rd, Michelle Chevalier, "Cedar Waxwing" (score of 23) HM, Caroline Tachionni, "The Wolf Waits" (score of 22) Nature - Advanced 1st, Norm Rheaume, "Shining Honeycreeper" (score of 25)

2nd, Lillian Dajas, Prothonotory Warbler" (score of 23)

2nd, Alan Defoe, "Eastern Bluebird and Prey" (score of 23)

3rd, Laura Strilchuck, "Hummingbird and Sage" (score of 22)

3rd, Linda Menard-Watt, "Kodiak (White) Bears" (score of 22)

Nature – Salon

3rd, Larry Zavitz, "Bumblebee on Flower," (score of 21)

Print Nature





Alan Defoe Tricolored Heron 1st place Advanced 88.0 points






Alan Defoe Glade Creek Grist Mill 1st place Advanced 86.7 points





Rick Jubenville Spot light on Color 1st place Novice 82.7 points



Willy VanAudenaerde Eifel Tower & Moon 2 2nd place Advanced 86.0 points



Joseph van wissen Into The Valley 3rd place Advanced 84.0 points

Print Monochrome





Brent Groh Guitar Man 2 1st place Advanced 85.0 points

Print Monochrome



Greg Aldous Portofino Laundry Day 2nd Place Advanced 83.7 Points



Digital Altered Reality



Brian Masters Highway to Hell 1st place Advanced 87.3 points



Digital Assignment November Mustache



Brent Groh Handlebar Mustache 1st place Advanced 87.3 points



Greg Aldous Becca 1st place Advanced 88.0 points





Stephen Biro An Evening Stroll 1st place Advanced 88.0 points





Brian Cowan They Wait 1st place Novice 87.3 points



Alan Defoe Majestic Teton Mtn. Range 2nd place Advanced 87.3 points



Digital – Nature



Doug Myers Ruby Throated Hummingbird 1st place Advanced 89.0 points



Digital – Nature



Michelle Chevalier Red Eyed Vireo #1 1st place Novice 83.7 points

Digital Nature



Darlene Beaudet Egret Portrait 2nd Place Advanced 87.7 Points





Claude Gauthier Seeking Saraha Solitude 1st place Advanced 92.3 points





Michelle Chevalier Penman's Dam, Paris ON 1st place Novice 78.3 points



Theresa Tessier Mormon Row Barn & Tetons <u>2nd place</u> Advanced 92.0 points

Doug Myers Southamption Early Morning 3rd Place Advanced 90.3 points





Greg Aldous Jessica Ashley Dominica 3rd place Advanced 88.0 points



Claude Gauthier Serena Mara Balloon Ride 3rd Place Advanced 87.7 points



Lillian Dajas Fighting for the Lead 3rd place Advanced 87.3 points



Alan Defoe Misty Morning Meadow 3rd Place Advanced 87.3 points



Lillian Dajas Exploring The Cave 3rd place Advanced 87.3 points

WCC at Henry's



Mentors

WCC member who are willing to help our members learn to improve their images

Alan Defoe	Basic Lightroom, Photoshop & Elements, Birds & Landscapes tigerguy48@hotmail.com
Graham Brown	Canon cameras, Lightroom, Photoshop, Wildflowers and people gbrown110@cogeco.ca
Doug Myers	Canon and Lightroom doug.sis@sympatico.ca
Brent Groh	Nikon, Profoto, Godox, Photoshop, Lightroom, Portrait Pro, action sports, music lighting, posing and flash brent@jbtrucking.com
Palmer Johnson	Portraits palmerjohnson01@gmail.com

Preparing and Submitting Images for Competition

1. Make sure that horizontal images are 2160 pixels wide and vertical images are 2160 pixels tall. The resolution doesn't matter; it's the pixel dimensions that are important.

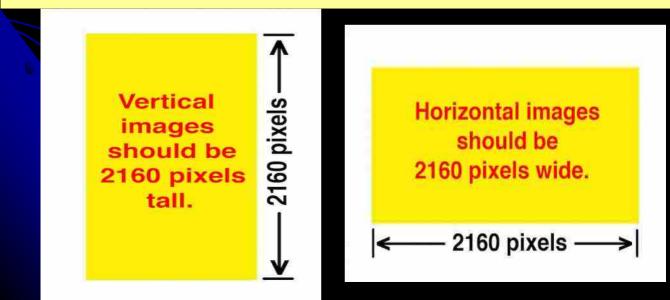
2. Make sure that your titles have 25 characters or less (including spaces but not including the "jpg" suffix).

3. Photos in the assignment category must be taken after the newest list of assignments was given out. (New assignment topics are announced in May of each year.)

4. To submit images, go to our Visual Pursuits website, log in, and select "Submit Images to a Competition" from the "Competitions" menu. You can watch the video "How to Submit Images to a Competition" to assist you.

5. The maximum number of entries allowed for each monthly competition is 3 (any combination of prints and digital images).

6. For help with submitting images, contact any of the listed mentors on the next page.



WCC Executive & Directors for 2023

Officers

Claude Gauthier Palmer Johnson Alan Defoe Dan Eberwein Theresa Tessier Arlene Kochaniec Bonnie Rilett

Directors

Palmer Johnson Alan Defoe Dan Eberwein, Doug Myers Gary Baillargeon Norm Rheaume Theresa Tessier Lillian Dajas Charles Wilson Graham Brown President Past President 1st Vice President 2nd Vice President Secretary Statistician Treasurer

Print Director GDCCC Director Webmaster Publicity Director Digital Director House Director Contact Editor Facebook Director Director at Large Director at Large